

EAAP 2018, Dubrovnik, Croatia, 29th August 2018 Abstract No. 29825 Session 30 "Importance and stakes of the horse industry at the European level" Alma Račkauskaitė and Rūta Šveistienė



## AIM

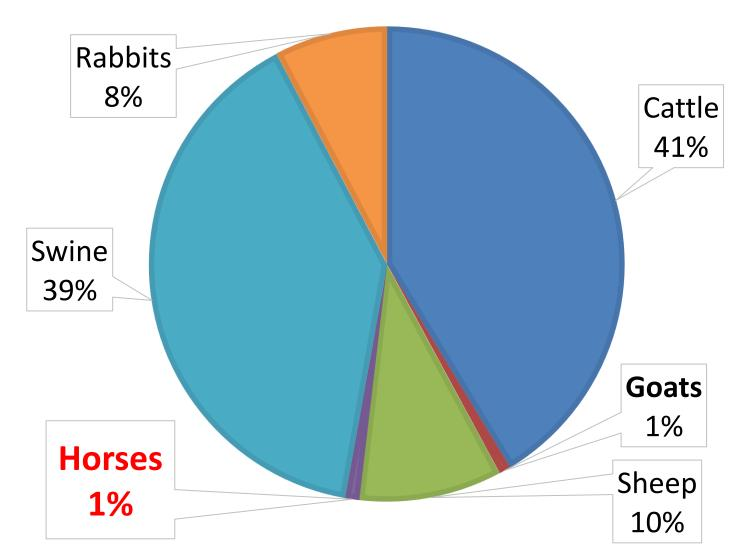
 To review horse industry situation in Lithuania over last years.

# **METHODS**

- Literature review;
- Secondary data analyses;
- Interpretative analyses.



# Data on livestock population in 2017





## Horse industry situation

Activity indicators	2010	2017	
Number of equines in the country	28754	16324	
Number of equines per 1000 human	9,2	5,7	₽
Number of broodmares	12891	7681	
Number of breeders	19108	8117	
Number of slaughtered horses	2250	637	
Number of riding schools	42	105	

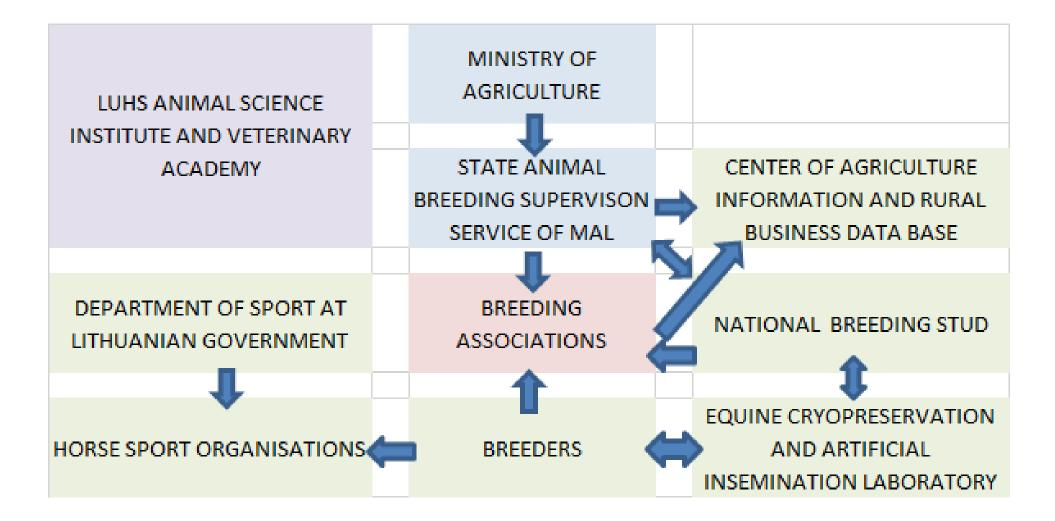


#### **Horse population changes** Number of horses, thous.

2010 2011 2013 2014 2015 

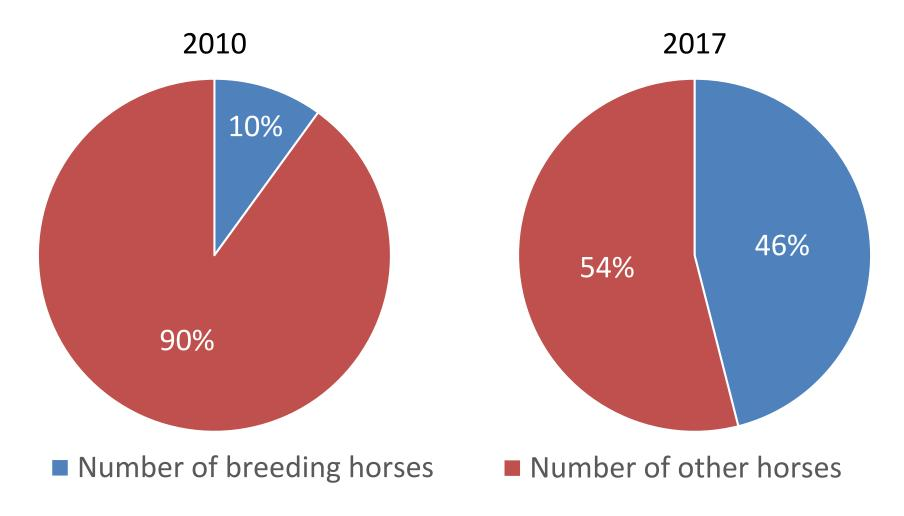


#### **General management of horses**



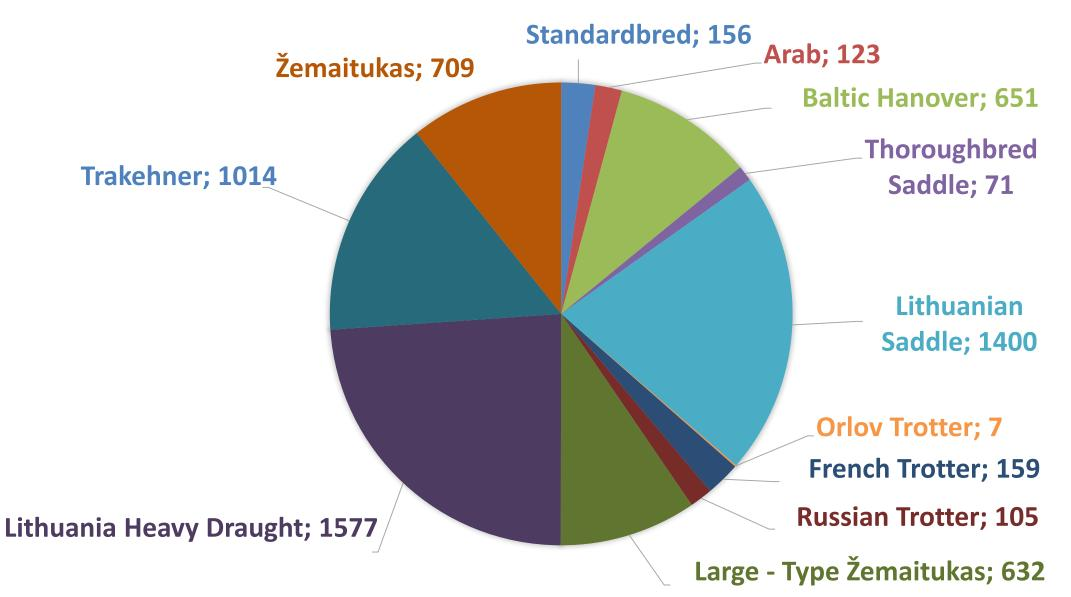


## **Breeding horses**





#### **Breeds of horses**





#### **Lithuanian Horse Breeders Association**



#### Establishen in 1993

Studbooks: Arab (till 2007), Lithuanian Riding horse , Large - Type Zemaitukai (till 2003), Lithuanian Heavy Draught Horse (till 2003) WBFSH





## Lithuanian Trakehner Breeders Association



え ()な

Establishen in 1993 (2000)

Trakehner Horse Studbook

Trakehner Verband



## Žemaitukai Horse Breeders Association



Establishen in 1997

Zemaitukai Horse Sudbook (2001)





## **Lithuanian Draught Horse Breeders Association**



Establishen in 1997 (2003)

Lithuanian Heavy Draught Horse Studbook, Large - Type Zemaitukai horse Studbook





#### **Republic Racing Horses League**







#### **Baltic Hanover Horse Breeders Association**



#### Establishen in 2000

Baltic Hanover Horse Studbook





### **Lithuanian Trotters Sport Association**



Establishen in 2006

Orlov Horse Studbook, French Trotter horse Studbook





#### **National Racing Horse Club**


#### Establishen in 2007

Lithuanian Thoroughbred Horse Studbook



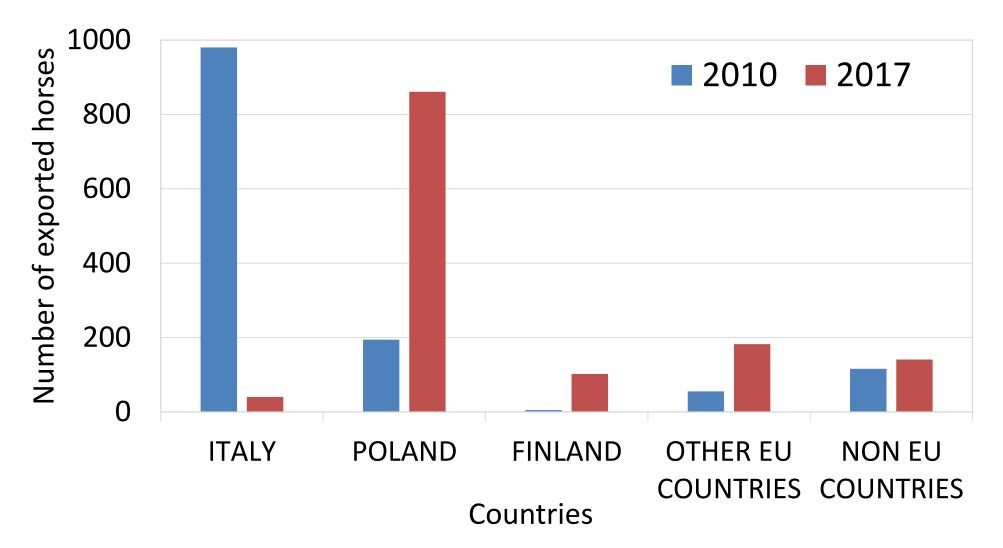


#### **Arab Horse Breeders Association**



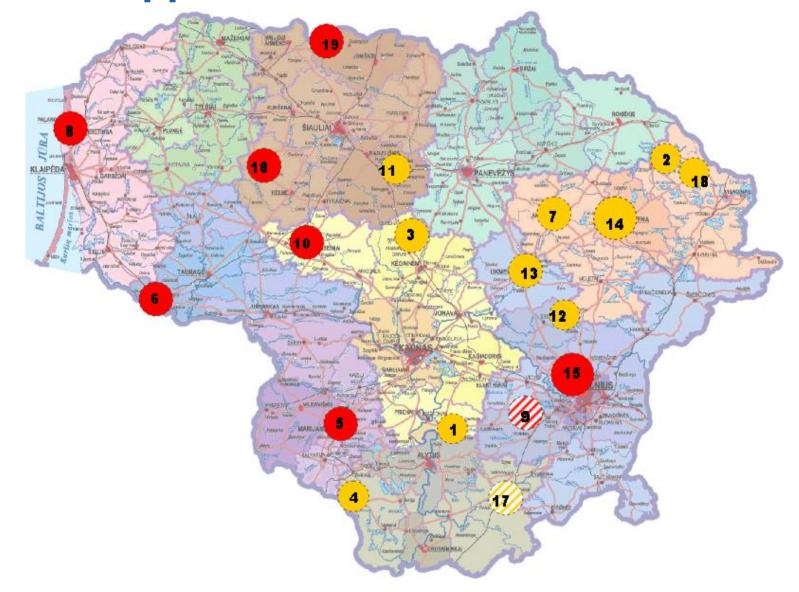


#### **Export of horses**





### **Hippodromes locations in 2007**





## Conclusions

- Horse related information is currently either or distributed across different sectors.
- Horse population is consistetly decreasing, while horse export is stable.
- Horse activities is growing.



BALTARUSIJA

UKRAINA

